

C&M Long Stay Report

Brief Description:

This report aims to provide a summary of the key metrics in relation to the following areas:

Page	Title	Content
1.	Long Stay Summary	Latest C&M position in relation to beds occupied by long stay patients (7+, 14+ and 21+ days).
2.	Long Stay Trust Detail	Comparison of number of long stay patients against local trajectory split by Trust
3.	AED Performance	Latest position in relation to AED 4 Hour performance at adult acute Trusts.
4.	Ambulance Handover	Latest position in relation to ambulance arrival to handover times at adult acute Trusts
5.	Care Homes	Latest position in relation to data integrity and care home closures
6.	Non-Criteria to Reside	Comparison of number of patients who meet criteria for discharge against local trajectory split by Trust.
7.	Reasons why Patients Continue to Reside	Reasons why patients with 7+, 14+ and 21+ length of stay continue to reside split by Trust.

Frequency: Daily

Author: Jeanette Smart, Liverpool CCG

Date: 19/06/2023



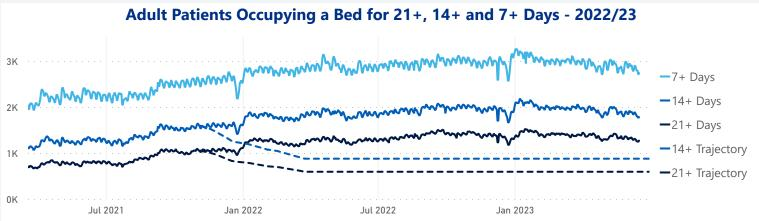
C&M Long Stay Summary

Latest Data:

17/06/2023 ... `

- Activity for patients staying 7+, 14+ and 21+ days have all increased on the previous day.
- C&M bed occupancy rate has increased on the previous day; 92.9% of General and Acute beds currently occupied, this is a decrease of 0.4% on this same time last week. **S&O are reporting the highest rate with 100% of beds currently occupied.**
- 57% of all occupied beds are for patients staying 7+ days, 37% for 14+ days and 26% for 21+ days.
- The latest weekly % of beds occupied by 7+ day length of stay patient is 56.1% compared to the national figure of 49.4%





Daily Number of Occupied Beds by Adult Long Stay Patients

LOS	Patients	Previous Day	Previous Week	% of Occ Beds
7+ Days	2739	▲ 37	▼ -60	56.8%
14+ Days	1781	A 20	▼ -67	37.0%
21+ Days	1269	A 28	▼ -24	26.3%
Bed Occupancy	92.9%	▲ 1.4%	▼ -0.4%	



C&M Long Stay Trust Detail

Latest Data:

17/06/2023 ... ×

Trust Level Comparison of Long Stay Patients Against Local Trajectory

	14+ Days					21+ Day		
Trust	Target	Actual	Variance		Target	Actual	Varia	nce
Countess of Chester Hospital NHS Foundation Trust	76	151	+	75	54	112	+	58
East Cheshire NHS Trust	58	98	+	40	39	61	+	22
Liverpool University Hospitals NHS Foundation Trust	268	620	+	352	179	467	+	288
Mid Cheshire Hospitals NHS Foundation Trust	91	151	+	60	61	102	+	41
Southport and Ormskirk Hospital NHS Trust	56	142	+	86	40	92	+	52
St Helens and Knowsley Teaching Hospitals NHS Trust	121	213	+	92	81	135	+	54
Warrington and Halton Teaching Hospitals NHS Foundation Trust	88	173	+	85	59	130	+	71
Wirral University Teaching Hospital NHS Foundation Trust	118	233	+	115	79	170	+	91
Total	876	1781	+	905	592	1269	+	677

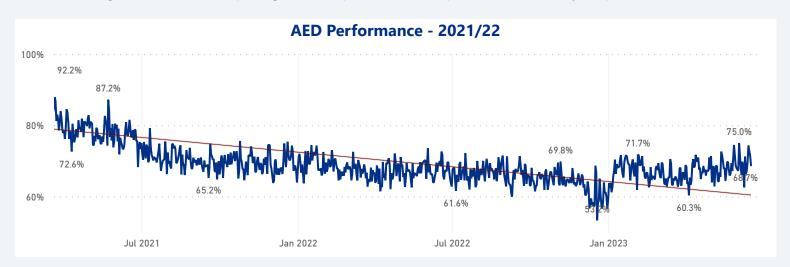


C&M AED Performance

Latest Data: 18/06/2023

AED Performance

- S&O are reporting the highest AED Performance of 82.70%. Countess of Chester are reporting the lowest latest AED performance of 51.1%.
- Four of the eight C&M Trusts are reporting increased performance compared to the same day the previous week.



Trust Name	Current Date	Var	Previous Day	Var	Previous Week
Countess of Chester Hospital NHS Foundation Trust	51.1%	_	-22.3%	V	-7.3%
East Cheshire NHS Trust	57.9%	_	20.8%	_	-12.3%
Liverpool University Hospitals NHS Foundation Trust	80.0%		3.2%	_	0.5%
Mid Cheshire Hospitals NHS Foundation Trust	66.2%	_	-17.1%	_	2.9%
Southport and Ormskirk Hospital NHS Trust	82.7%		8.2%	_	4.0%
St Helens and Knowsley Teaching Hospitals NHS Trust	70.3%	_	-8.5%	_	2.2%
Warrington and Halton Teaching Hospitals NHS Foundation Trust	66.2%		1.4%	_	-3.4%
Wirral University Teaching Hospital NHS Foundation Trust	75.4%	•	-7.6%	V	-6.6%

Number of Delays from Decision to Admit Over 12 Hours

Trust Name	Current Date	Var	Previous Day	Var	Previous Week
Countess of Chester Hospital NHS Foundation Trust	10	A	5	_	-7
East Cheshire NHS Trust	7	_	4		6
Liverpool University Hospitals NHS Foundation Trust	25	•	-17	•	-9
Mid Cheshire Hospitals NHS Foundation Trust	3	_	3		3
Southport and Ormskirk Hospital NHS Trust	9		3	•	-4
St Helens and Knowsley Teaching Hospitals NHS Trust	0		0		0
Warrington and Halton Teaching Hospitals NHS Foundation Trust	21		11		15
Wirral University Teaching Hospital NHS Foundation Trust	0	▼	-2	•	-1



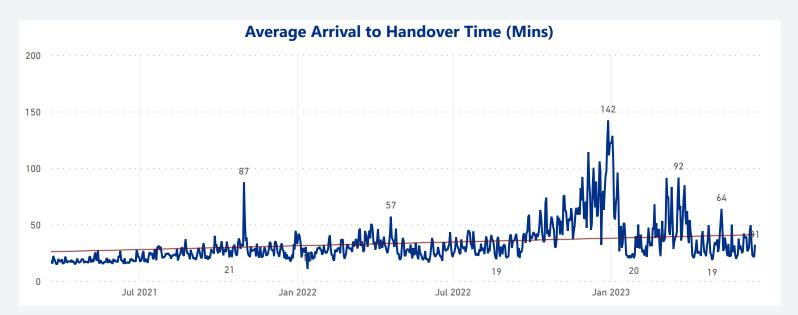
C&M Ambulance Handover

Latest Data:

18/06/2023

Arrival to Handover Time

- LUHFT (Aintree) are reporting the longest arrival to handover time of 51:49. Warrington & Halton are reporting the shortest arrival to handover time of 14:24.
- One of the ten C&M hospital sites is currently achieving the 15-minute target.



Trust	Latest Date	+/-	Previous Day Var	+/-	Previous Week Var
⊞ Countess of Chester Hospital NHS Foundation Trust	00:38:39	+	00:18:33	-	00:00:15
	00:21:57	-	00:17:26	+	00:05:45
☐ Liverpool University Hospitals NHS Foundation Trust	00:44:50	+	00:23:32	+	00:10:14
LUHFT (Aintree site)	00:51:49	+	00:27:05	+	00:09:39
LUHFT (Royal site)	00:32:53	+	00:14:18	+	00:10:58
	00:30:13	+	00:05:36	+	00:08:23
	00:18:09	-	00:11:41	-	00:02:08
	00:28:55	+	00:09:39	-	00:11:03
⊞ Warrington and Halton Teaching Hospitals NHS Foundation Trust	00:14:24	-	00:01:37	+	00:02:08
⊞ Wirral University Teaching Hospital NHS Foundation Trust	00:21:12	+	00:03:48	-	00:08:55
Total	00:31:28	+	00:10:06	+	00:02:08



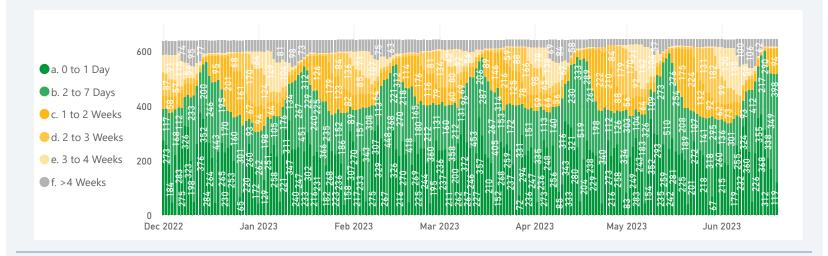
C&M Care Homes

Latest Data: 19/06/2023

Data Integrity: Time Since Last Submission

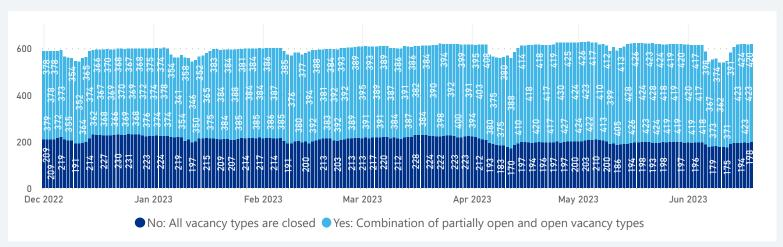
Latest data show of the 644 care homes with a submission recorded 119 submitted either today or yesterday and 398 have submitted within the past week. Of the remainder, 101 submitted within the last month and 26 care homes have not updated their status within the within the last month.

NB. All adult care homes are mandated to submit between the 8th and the 14th of each month, therefore the most comprehensive report would be on the 15th of each month. Care homes have been advised to continue to update as frequently as possible and to resubmit if bed occupancy changes between mandated submissions.



Care Home Status: Is Accepting Admissions? Care homes who have submitted in the latest month only.

Latest data show of the 618 care homes with a status recorded 420 are open or partially open to admissions and 198 are closed.



IsAccepting Admissions	Cheshire East	Cheshire West and Chester	Halton	Knowsley	Liverpool	Sefton	St Helens	Warrington	Wirral	Total
No	20	15	9	7	27	46	14	14	46	198
Yes	78	59	14	16	58	71	25	32	67	420
Total	98	74	23	23	85	117	39	46	113	618



Latest Data: 11/06/2023

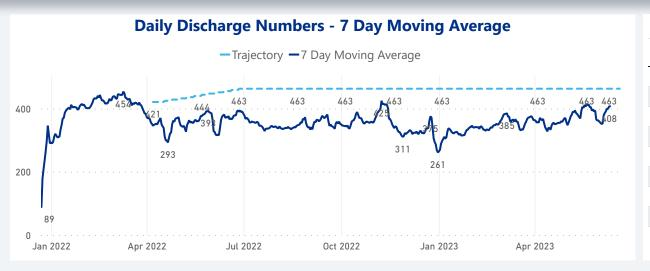
C&M Non-Criteria to Reside (Weekly)

Daily Discharge Numbers - 7 Day Moving

Target: 10% increase from w/c 18/4/22 to 27/6/22)

Average

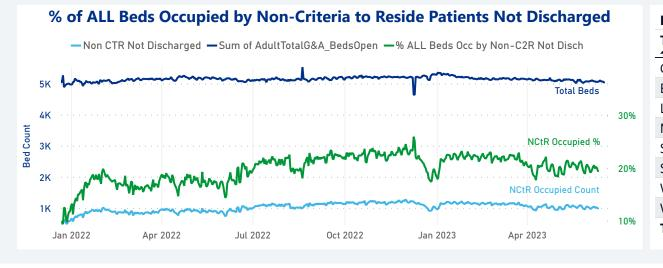
Latest data show a 7 day moving average of **407.6** patients discharged across C&M. This is against the current target of **462.9**.



Latest Date:	11	11 June 2023						
Trust	Target	Current	Var					
Countess	15.8	39.1	23.4					
East Cheshire	30.1	24.0	-6.1					
LUHFT	75.8	23.9	-51.9					
Mid Cheshire	59.2	71.9	12.7					
S&O	34.0	21.0	-13.0					
StHKHT	99.0	87.9	-11.2					
W&H	66.3	48.9	-17.5					
Wirral	82.8	91.0	8.2					
Total	462.9	407.6	-55.4					

Daily Percentage of ALL Beds Occupied by Non-Criteria to Reside Patients Not Discharged

Latest data show across C&M 19.4% of ALL beds are occupied by patients with no criteria to reside and have not been discharged. This is against the current target of 10.0%.



Latest Date:	11 June 2023						
Trust •	Target	Current	PP Var				
Countess	10.0%	21.4%	11.4%				
East Cheshire	10.0%	14.6%	4.6%				
LUHFT	10.0%	21.2%	11.2%				
Mid Cheshire	10.0%	20.2%	10.2%				
S&O	10.0%	16.6%	6.6%				
StHKHT	10.0%	16.9%	6.9%				
W&H	10.0%	20.9%	10.9%				
Wirral	10.0%	18.5%	8.5%				
Total	10.0%	19.4%	9.4%				



C&M Non-Criteria to Reside (Weekly) Latest Data: 11/06/2023

Latest data show across C&M 19.4% of ALL beds (occupied + unoccupied) are occupied by patients with no criteria to reside and have not been discharged. The table below shows the most recent weekly average for C&M Providers.

Percentage of ALL Beds Occupied by Non-Criteria to Reside Patients Not Discharged

Weekly Average

Trust	07/05/2023	14/05/2023	21/05/2023	28/05/2023	04/06/2023	11/06/2023
Countess	15.7%	15.9%	15.1%	14.5%	15.0%	20.5%
East Cheshire	15.6%	17.0%	16.4%	16.5%	13.6%	14.1%
LUHFT	21.0%	21.0%	19.8%	20.5%	19.1%	20.5%
Mid Cheshire	16.6%	21.1%	21.1%	18.3%	19.5%	22.4%
S&O	11.8%	17.5%	20.3%	19.4%	19.3%	16.6%
StHKHT	18.2%	19.3%	21.7%	21.3%	20.7%	18.6%
W&H	22.0%	23.8%	22.5%	23.5%	24.1%	22.0%
Wirral	23.2%	22.9%	23.9%	23.8%	23.4%	21.0%
Total	19.2%	20.4%	20.5%	20.4%	19.8%	20.0%

Latest Count of Adult G&A Beds

Trust	
Countess	440
East Cheshire	290
LUHFT	1,553
Mid Cheshire	494
S&O	360
StHKHT	688
W&H	511
Wirral	759
Total	5,095



C&M Reasons Patients Continue to Reside (Weekly)

Latest Data: 11/06/2023

Reasons Why Patients Continue to Reside 7+ Days

Reason For Delay Short Name	Countess	East Cheshire	LUHFT	Mid Cheshire	S&O	StHKHT	W&H	Wirral	Total
Pathway 3	16	10	85	17	4	48	14	3	197
Awaiting confirmation from community	0	6	8	16	6	31	30	74	171
Pathway 1	25	9	49	6	9	16	18	25	157
Pathway 2	40	5	27	16	1	3	10	8	110
Awaiting referral to community	16	3	36	13	1	0	6	9	84
Awaiting therapy decision	0	7	53	2	2	0	15	1	80
Awaiting medical decision	0	2	26	4	0	0	0	3	35
Awaiting community equipment	0	0	6	2	0	6	1	0	15
No Plan	0	0	0	0	0	0	4	7	11
Repatriation for specialist treatment	2	0	2	5	1	0	1	0	11
Individual/family not in agreement	0	0	0	4	0	5	1	0	10
Declared as not meeting C2R	0	0	0	0	0	0	0	8	8
Homeless	2	0	4	1	1	0	0	0	8
Awaiting diagnostic	1	0	6	0	0	0	0	0	7
Avoid spread of (non-Covid 19) infectious disease	0	1	2	1	0	0	0	1	5
Safeguarding	0	0	0	2	0	0	0	1	3
Awaiting medicines	0	0	0	0	0	0	2	0	2
Awaiting transport	0	0	0	1	1	0	0	0	2
Total	102	43	304	90	26	109	102	140	916

Reasons Why Patients Continue to Reside 14+ Days

Reason For Delay Short Name	Countess	East Cheshire	LUHFT	Mid Cheshire	S&O	StHKHT	W&H	Wirral	Total
Pathway 3	15	10	82	15	3	48	14	3	190
Awaiting confirmation from community	0	5	5	12	5	31	25	60	143
Pathway 1	25	9	42	5	8	16	15	17	137
Pathway 2	32	3	24	13	1	3	10	7	93
Awaiting referral to community	16	3	32	8	1	0	2	6	68
Awaiting therapy decision	0	4	40	2	1	0	7	1	55
Awaiting medical decision	0	2	18	4	0	0	0	3	27
Awaiting community equipment	0	0	4	1	0	6	1	0	12
Individual/family not in agreement	0	0	0	3	0	5	1	0	9
Repatriation for specialist treatment	2	0	0	4	1	0	1	0	8
Awaiting diagnostic	1	0	5	0	0	0	0	0	6
Homeless	2	0	3	0	1	0	0	0	6
Avoid spread of (non-Covid 19) infectious disease	0	1	2	1	0	0	0	1	5
No Plan	0	0	0	0	0	0	3	2	5
Declared as not meeting C2R	0	0	0	0	0	0	0	4	4
Safeguarding	0	0	0	2	0	0	0	1	3
Awaiting medicines	0	0	0	0	0	0	2	0	2
Awaiting transport	0	0	0	1	0	0	0	0	1
Total	93	37	257	71	21	109	81	105	774



11/06/2023

Latest Data:

C&M Reasons Patients Continue to Reside (Weekly)

Reasons Why Patients Continue to Reside 21+ Days

Reason For Delay Short Name	Countess	East Cheshire	LUHFT	Mid Cheshire	S&O	StHKHT	W&H	Wirral	Total
Pathway 3	15	8	71	13	3	43	13	3	169
Awaiting confirmation from community	0	5	3	10	4	24	21	44	111
Pathway 1	20	6	33	4	6	13	13	12	107
Pathway 2	23	3	20	9	0	1	9	5	70
Awaiting referral to community	11	1	28	5	1	0	1	3	50
Awaiting therapy decision	0	2	29	1	1	0	4	1	38
Awaiting medical decision	0	2	13	1	0	0	0	3	19
Awaiting community equipment	0	0	4	1	0	5	1	0	11
Awaiting diagnostic	1	0	5	0	0	0	0	0	6
Individual/family not in agreement	0	0	0	2	0	3	1	0	6
Repatriation for specialist treatment	1	0	0	3	1	0	1	0	6
Avoid spread of (non-Covid 19) infectious disease	0	0	2	1	0	0	0	1	4
Declared as not meeting C2R	0	0	0	0	0	0	0	4	4
Homeless	1	0	2	0	1	0	0	0	4
No Plan	0	0	0	0	0	0	2	2	4
Awaiting medicines	0	0	0	0	0	0	2	0	2
Safeguarding	0	0	0	1	0	0	0	1	2
Awaiting transport	0	0	0	1	0	0	0	0	1
Total	72	27	210	52	17	89	68	79	614